

SPORT EDITION

WHY CHOOSE **CHALLENGER?**

A solid **DESIGN**

THE IRP STRUCTURE

IRP is a production concept like no other on the market thanks to the exceptional density of its roofs/floors and the combination of wood and composite, which ensures the structure is stable and durable...



We have tested the resistance of our roofs, and you can find the results on our YouTube channel



VANS

THE HIGHEST INSULATION LEVEL ON THE MARKET



The EN1646-1 standard: To obtain the highest level (Grade 3), the standard requires that at an outside temperature of -15°C, inside temperature must be able to rise to +20°C in less than four hours.*

*Of course, for exceptional cold, you'll need an isothermal curtain on the outside of the cab (option).

OPTIMAL HEAT AND SOUND INSULATION



- · Better insulation (heating/cooling)
- · Elimination of thermal bridges
 - Better heat distribution
- · Lower energy consumption

STRIKING innovations



Each of the two bench seats can quickly be transformed into comfortable seats for road travel (ISOFIX).



The Isofix system makes it easier to install the car seat and adds a third anchor point to keep your children safe.





TECHNIQUE serving the confort

FUEL



• Easy to refuel

- Use while on the road with total safety
- Easy to use, no manual handling
- · Less weight and more room
- Programmable digital control is standard equipment

THE ALL-IN-ONE **TECHNICAL AREA**



- Easy access to the electrical panel: no more contortions when you change a fuse
- Adjust watertank capacity according to the number of travellers and/or the load transported,
 - Easily clean the watertank for maximum hygiene.

HIGH-QUALITY BEDDING





- Especially designed for our motorhomes with high-quality foam (35kg/m3), high-resilience that adapts perfectly to the shape of your body for minimum pressure
- · A layer of reinforced wadding (300 g) for a soft feel and optimal-quality bedding



- On the outside, you can easily adjust garage height for storing a scooter or bikes.
- On the inside, there are many easy-to-reach storage areas.







All our island beds are height-adjustable so that the garage area can be modified (+/- 30 cm).





PANORAMA

PANORAMA

OUR RANGES



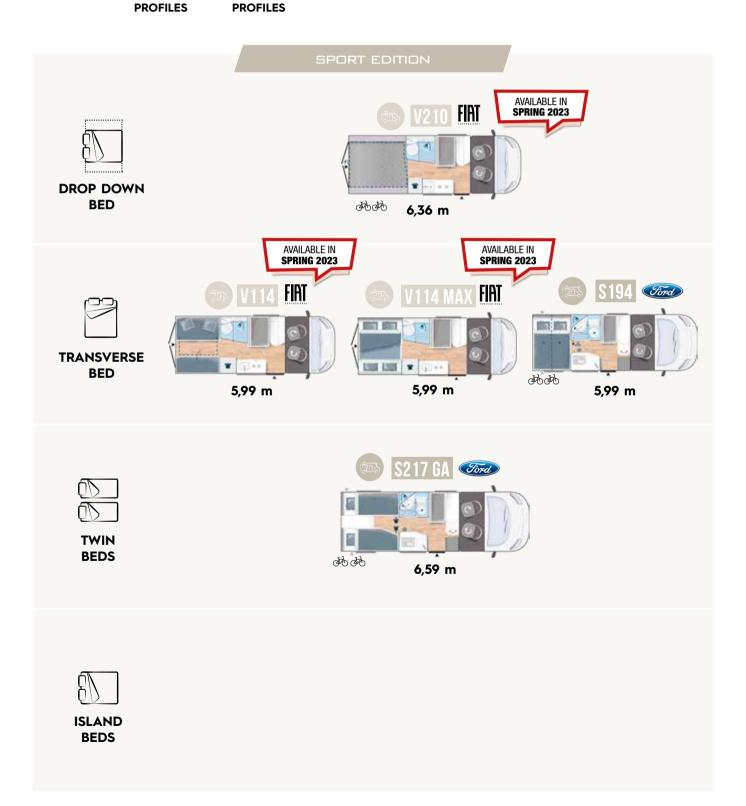












GENERAL INFORMATION

GRAPHITE ULTIMATE

- The optional "towing" equipment can in certain cases change the number of passengers on the car registration papers. Your dealer will be able to give you more information.

 Mass in Running Order: the mass in running order includes the driver's weight (75 kg) in addition to 20 L (vans)/ 1 L (motorhomes) of clean water, 90% fuel and 100% gas. The indicated masses in running order only take into account the equipment as standard upon leaving the factory. A difference of +/-5% in the mas in running order is accepted by EU regulations. The manufacturer reserves the right to change the mass.

 You may be able to find certain heavy accessories like large blinds or generators in the marketplace. The weight of these accessories should be deducted from the payload and could possibly lead to a reduction in the actual passenger numbers. It is therefore important not to exceed the maximum loads on axles and the technically acceptable loaded weight when the vehicle is fully loaded.

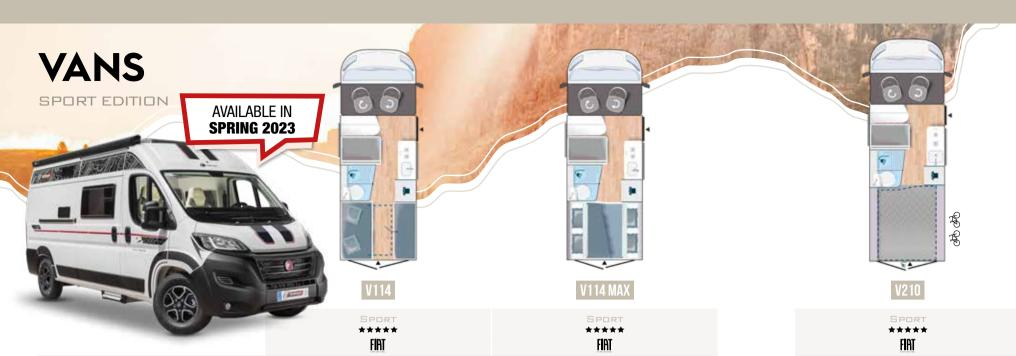
 Clean water reservoir capacity (approved for our low profiles); capacity is 20 L (vans)/ 1 L (motorhomes), must comply with regulations wis up to the user to adapt loads and the number of passengers to the vehicle's loaded weight. To do this, clean water reservoir capacity can be adjusted by the user to avoid reducing the number of passengers.
- Some models photographed in this catalogue may be shown with equipment supplied as an option. The characteristics of photographed models may vary from one country to the next. Despite the care taken in producing this catalogue, this cannot be viewed as a contractual document. Challenger reserves the right to modify its models without prior notice. Challenger cannot be held liable for any modifications made by its suppliers nor typographical errors when printing these documents. It is forbidden to reproduce, even partially, text or document. Do not litter the public highway.
- Volumeration is at your disposal to advise you and provide you with any additional information.
 Where there are multilingual versions, the French text is the binding version.









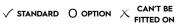


SASE VEHICLE		
Engine HP-kW	140 - 103	140 - 103
EXTERIOR DIMENSIONS		
Overall length (m)	5,99	5,99
Overall width (m)	2,05	2,05
Overall height (m)	2,65	2,65
Interior height (m)	1,89	1,89
Wheelbase (m)	4,03	4,03
Wheels size	16"	16"
CAPACITY		
Seats authorised for road use (1)	4	4
Sleeping berths	2 + 1*	4 + 1*
Dining seats	4	4
WEIGHT (KG)		
Max technically permissible laden mass	3500	3500
Vehicle bodycoach weight in running order (+/- 5%)	3039	3059
Towable weight	2500	2500
AUTONOMY		
Fresh water tank capacity	85 L	90 L
Waste water tank capacity	90 L	90 L
Pre equipped for the leisure battery (battery supplied by the dealer)	✓	✓
HEATING / AIR CONDITIONING		
Diesel heater and blow air circuit	4000 W / O 5500 W	4000 W / Q 5500 W

	Diesel heater and blow air circuit	4000 W / O 5500 W	4000 W / O 5500 W
7	SLEEPING BERTH (CM)		
	Upper berth	149 x 186	144 x 186
	Electric drop down bed, 2 pers. (max. 250 kg)	X	X
	Upper berth	X	133 x 184
_	Dining area convertible in extra spare bed	160 x 95 ⁽⁴⁾	160 x 95 ⁽⁴⁾
	KITCHEN		
	Compressor fridge 12V/230V	84 L	84 L

ALL TECHNICAL DATA AVAILABLE AT

CHALLENGER-MOTORHOMES.COM



*Dining area convertible in extra spare bed (1) Subject to Homologation. (2) In high position (3) In low position (4) Top of the bed : 95cm - Bottom















ULTRA-EQUIPPED AS STANDARD

CHASSIS EQUIPMENT

- 9-speed automatic gearbox
- Engine 140 HP
- · Chassis 3,5T light
- 16" alloy wheels
- Manual cab air conditioning
- Cruise control and speed limiter
- Traction +
- Eco pack: Stop&Start, smart alternator,
- electronically-controlled fuel pump

 Driver and passenger airbag

CELL EQUIPMENT

- Exclusive exterior decoration
- VPS insulation
- Heating using vehicle fuel digitally programmed and used while on the
- Electric step
- Flyscreen door
- · Double-locking windows with combined blinds/screens
- Rear opening windows
- Panoramic skylight
 Maxi cab provides generous living
- 100% LED lighting inside

PACK ACCESSORY (AS STANDARD)

- Exterior awning
- Lighting on the outsideSolar panel
- Wraparound blinds
- · Extension kit for dinette bedding

- Bathroom with window
- Bathroom with folding partition

• Glossed cab front gril/black bezel

• Electric de-icing rearview mirrors «Cornering» fog lights
 Swivel seats in the cab,with double

armrests and adjustable height
• Cab seat covers with matching

- Rear additional storage
- Large sliding kitchen drawers
- · Dining area table extension
- USB ports
- Wardrobe

lamps

cushions

**** OPTIONAL PACKS

PACK +

- Prewired speakers for cab radio
- Integrated DAB antenna
 Bluetooth radio DAB with touchscreen, steering wheel control and reversing camera

* ARCTIC PACK

- · Insulated and heated waste water tank
- Insulation on outside water and heating circuits
- · heating on reinforced fuel
- Thermal insulation cover for cab dashboard
- Thermal insulation cover for windows + roman blinds in dinette

OTHER OPTIONS

- Engine 180 HP
- Chassis 3.5 T Light → 3,5T heavy
- Isofix anchorages
- · Pop up roof









140 - 103

6,36

2,05

2,65

1,89

4,03

16"

4

2 + 1* 4

> 3500 3189

2500

85 L

90 L

4000 W / **O** 5500 W

X

175 x 160⁽²⁾ - 190 x 190⁽³⁾

X

156 x 95 (4

84 L

SLIM LOW PROFILES



Ford

170 - 125

5,99

2,10

2,75 1,96

3,30

895 x 590

795 x 405

16"

2/3*

3500

2620

105 L

100 L

4000 W / O 5500 W

132 x 189

X

X

90 x 185

87 L

9		
2		
1* 🔝		
78		
AP AP		
34		



S217 GA

0217 OA
SPORT ****
Cord
470 407
170 - 125
6.50
6,59
2,10
2,75
1,96
3,75
930 x 765
795 x 405
16"
4
2/3*
4
3500
2664
105 L
100 L
✓
4000 W / O 5500 W
\checkmark
\checkmark
X
82 x 198 + 82 x 193
193 x 197
90 x 185

87 L

ULTRA-EQUIPPED AS STANDARD

CHASSIS EQUIPMENT

- 6-speed automatic gearbox
- Cab colors Grey Matter
- Exclusive radiator grille
- Engine 170 HP
- 16" alloy wheels
- · Manual cab air conditioning
- Cruise control and speed limiter Stop&Start
- Collision warning
- · Lane-crossing monitoring
- FCW

- Driver and passenger airbag Coded front bumper
- Electric de-icing rearview mirrors
- Fog lamps · Automatically lighted headlights and
- windshield wipers
- · Swivel seats in the cab, with double
- armrests and adjustable height. · Cab seat covers with matching
- cushions · Interior cab isothermal shutters

CELL EQUIPMENT

- Exclusive exterior decoration
- · New rear bumper
- Specific fabrics
- Specific storage unit finition S
 Double-locking windows with combined blinds/screens
- Built-in and insulated unit step
- · Flyscreen door
- 100% LED lighting inside
- Panoramic skylight
- Extra dining area attached to bed
- · USB ports

- · Heating using vehicle fuel used while on the road
- IRP structure: GRP on roof/floor/sides, floor 65 mm thick
- Technihox

PACK ACCESSORY (AS STANDARD)

- Exterior awning
- Lighting on the outsideSolar panel
- Preset double batteries AGM
- Wraparound blinds
- Extension bedding for twin bed (S217 GA)
- Dining area convertible in extra spare bed

OPTIONAL PACKS

PACK +

- Prewired speakers for cab radio
- · Integrated DAB antenna
- Bluetooth radio DAB with touchscreen and steering wheel control, reversing camera

** ARCTIC PACK

- · Insulated and heated waste water tank
- · Covers for refrigerator grills
- · Heat-insulating outside cabin cover
- · Reinforced fuel heating
- Underfloor heating

OTHER OPTIONS

• Tow hitch - factory fitted** (can lead to loss of place for road use)

**Towable weight with tow hitch: your dealer will give you more information.

rear bed

Twin beds

KITCHEN

BASE VEHICLE

Engine HP-kW

EXTERIOR DIMENSIONS

Overall length (m)

Overall width (m)

Overall height (m)

Interior height (m)

Right garage door (cm) Left garage door (cm)

Seats authorised for road use (1)

Max technically permissible laden mass

Vehicle bodycoach weight in running order (+/- 5%)

Wheelbase (m)

Wheels size

Sleeping berths

Dining seats WEIGHT (KG)

AUTONOMY

Fresh water tank capacity

Waste water tank capacity

SLEEPING BERTH (CM)

With extension bedding

Fridge gas / 12V/230V

HEATING / AIR CONDITIONING

Diesel heater and blow air circuit

Pre equipped for air-conditioner (cell)

Dining area convertible in extra spare bed

Boiler 10 L (gas) heater with electronic ignition

CAPACITY



Pre equipped for the leisure battery (battery supplied by the dealer)





*Dining area convertible in extra spare bed



CONFIGURE YOUR MODEL













PROFILE IN DETAIL





ULTRA-EQUIPPED AS STANDARD

LOW PROFILES

ULTIMATE

BASE VEHICLE

Engine HP-kW

Overall length (m)

Overall width (m)

Overall height (m)

Interior height (m)

Right garage door (cm)

Left garage door (cm)

Rear garage door (cm)

Seats authorised for road use (1)

Max technically permissible laden mass

Vehicle bodycoach weight in running order (+/- 5%)

Pre equipped for the leisure battery (battery supplied by the dealer)

Wheelbase (m)

Wheels size

CAPACITY

SmartLounge

Dining seats

WEIGHT (KG)

AUTONOMY

Fresh water tank capacity

Waste water tank capacity

HEATING / AIR CONDITIONING

Diesel heater and blow air circuit

SLEEPING BERTH (CM)

With twin bed extension

Rear bed(s)

Upper berth

Lower berth

KITCHEN

Fridge gas/12V/230V

Compressor fridge 12V/230V

Diesel heater & boiler using vehicle fuel

Pre equipped for air-conditioner (cell)

Boiler 10 L (gas) heater with electronic ignition

Electric drop down bed, 2 pers. (max. 250 kg)

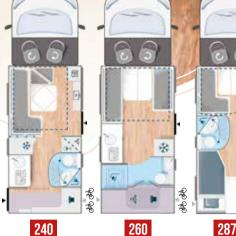
Dining area convertible in extra spare bed

Electric drop down bed, 1 pers. (max. 150 kg)

Sleeping berths

EXTERIOR DIMENSIONS





ULTIMATE

Ford

170 - 125

6,99

2,35

2,92

2,11

3.95

16"

1145 x 695

1845 x 419

X

 \checkmark (Isofix x2)

3500

3109

105 L

100 L

 \checkmark

X

X

✓ 160 x 190

X

X

130 x 195

167 L AES

ULTIMATE

170 - 125

6,99

2,35

2,92

2,11

3,95

16"

895 x 590

660 x 1754

X

4

3500

3033

105 L

100 L

X

X

X

✓ 160 x 190

X

X

X

125 x 195

X

135 L

4000 W / O 5500 W 4000 W / O 5500 W



ULTIMATE

Ford

170 - 125

6,99

2,35

2,92

2,11

3 95

16"

1045 x 765

895 x 590

X

X

5

3500

3094

105 L

100 L

 \checkmark

4000 W / O 6000 W

X

90 x 190 + 90 x 199

210 x 190

O 140 x 190

X

X

X

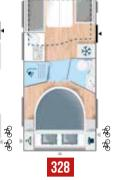
130 x 205

134 L AFS

X

* With drop down bed and dinette berth

3/5*



ULTIMATE

Ford

170 - 125

7,19

2,35

2,92

2,11

3.95

16"

1145 x 765

545 x 320

605 x 1145

3/5*

3500

3127

105 L

100 L

 \checkmark

X

4000 W / **O** 5500 W

 \checkmark

160 x 190

X **O** 140 x 190

X

X

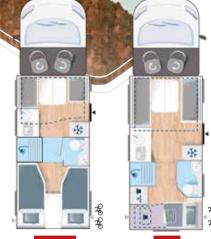
X

90 x 195

141 L AFS

X

✓ (Isofix x2)





380

ULTIMATE	ULTIMATE
****	****
Tord	Fire
170 105	100 100
170 - 125	170 - 125
= 10	= 10
7,19	7,19
2,35	2,35
2,92	2,92
2,11	2,11
3,95	3,95
16"	16"
1045 x 765	1045 x 620
895 x 590	795 x 405
X	X
4	5
✓ (Isofix x2)	✓ (Isofix x2)
3/5*	6
5	5
3500	3500
3122	3114
105 L	95 L
100 L	100 L
✓	\checkmark
	\
X	X
4000 W / O 5500 W	4000 W / O 5500 W
✓	\checkmark
✓	\checkmark
90 x 188 + 90 x 199	X
210 x 188	X
O 140 x 190	✓ 160 x 190
X	\checkmark
X	74 x 190
X	81 x 200
90 x 195	130 x 195
90 X 193	130 X 133
141 L AES	134 L AES

X

X

CHASSIS EQUIPMENT

- · 6-speed automatic gearbox • Engine 170 HP
- 16" allov wheels
- · Manual cab air conditioning

· Cruise control and speed limiter

- Stop&Start
- · Collision warning
- · Lane-crossing monitoring
- Line assist FCW
- Driver and passenger airbag
- armrests and adjustable height.

windshield wipers

· Coded front bumper

Fog lamps

· Cab seat covers with matching cushions

• Electric de-icing rearview mirrors

Automatically lighted headlights and

· Luxury techno trim level dashboard

· Swivel seats in the cab, with double

CELL EQUIPMENT

- Tinted polyester side walls
- Exclusive furniture
- Exclusive fabrics
- · Luxury entrance door with window and central locking cab/unit
- Door actuator
- · Flyscreen door
- · Gas external socket
- · External shower
- · Cab panoramic skylight
- Panoramic skylight (or two skylights)
- · Double-locking windows with combined blinds/screens
- Built-in and insulated unit step with
- motion sensor LED · Backlit entrance mirror

Exterior awning

· Lighting on the outside Solar panel

Preset double batteries AGM

Cabin Wraparound blinds

- 100% LED lighting inside
- Atmosphere leds lighting on floor
- · Kitchen components: Pan drawer,

PACK ACCESSORY (AS STANDARD)

- magnetic board, bottle rack, bin bag
- holder, illuminated backboard
- Premium mattress main berth
- 12V fan skylight in rear bedroom (287 GA, 328, 337 GA)
- Dining area convertible in extra spare bed**
- · Bathroom with window (except 328, 337 GA)
- Bathroom furniture with drawers +
- accessories Wooden shower duck board
- Heating using vehicle fuel digitally programmed and used while on the
- IRP structure: GRP on roof/floor/sides, floor 65 mm thick
- Technibox
- **Extra dinette berth becomes option if drop down bed is fitted as option.

**** **OPTIONAL PACKS**

• Extension bedding for twin bed (287 GA et 337 GA)

F PACK +

- Prewired speakers for cab radio
- Bluetooth radio DAB with touchscreen and steering wheel control, reversing camera

* ARCTIC PACK

- Insulated and heated waste water tank
- · Covers for refrigerator grills · Heat-insulating outside cabin cover
- · Reinforced fuel heating
- · Underfloor heating

OTHER OPTIONS

- Tow hitch factory fitted*** (can lead to loss of place for road use)
- Drop down bed (287 GA, 328, 337 GA)
- Prestige Atmosphere
- ***Towable weight with tow hitch: your dealer will give you more information

UPHOLSTERY





ALL TECHNICAL DATA AVAILABLE AT CHALLENGER-MOTORHOMES.COM ✓ STANDARD OOPTION X CAN'T BE FITTED ON

















& 360°







All technical specifications (texts and photos) valid at the time of printing (August 2022) are provided by Challenger for general guidance. They may be subject to modification, often because of technical progress. Where there are multilingual versions, the French text is the binding version.

Non-contractual document.

Pictures: Alain Reynaud, Sébastien Sassoulas, Ronan Kerloch, Benjamin Celier,



Since Challenger is committed to the environment, this publication has been printed on PEFC paper from sustainably managed forests.

TRIGANO VDL

1, avenue de Rochebonne CS 69003 07302 Tournon-sur-Rhône Cedex - France

contact@challenger.tm.fr

www.challenger-motorhomes.com



